

200MB INSTALLATION

- 1. Attach mounting brackets to power assembly base with existing fasteners, as shown.
- 2. Attach mounting brackets to machine foot with existing fasteners, as shown.





Note: This kit is used for multiple shear models Your shear may not use all of the parts included.


Questions? Call us at 208-772-0175




PRT-INS-20MB.RevD.10.18 ©2018 Bullet Tools

200MB INSTALLATION

- 1. Attach mounting brackets to power assembly base with existing fasteners, as shown.
- 2. Attach mounting brackets to machine foot with existing fasteners, as shown.





Note: This kit is used for multiple shear models Your shear may not use all of the parts included.

